
CERATHERM T & FIRMAFLOW® THERM







POWERING THE EVERYDAY

CERATHERM T & FIRMAFLOW® THERM

05 06 08 09 10 12 14 16 18 20 22	Powering the everyday Hidden brilliance since 1969 Performance that goes on and or Engineered to last Efficiently enjoyable Powering a safer shower Designed to impress Versatile fitting Elevate the experience Made for maximum comfort From invigorating to relaxing
24 26 30 34 38	The Ceratherm T range The Ceratherm T100 The Ceratherm T50 The Ceratherm T25 Technical information
50	Contact



Ceratherm T & FirmaFlow® Therm

POWERING THE EVERYDAY

Ideal Standard's Ceratherm T collection performs beautifully, because we design every model from the inside out. Thanks to the hidden brilliance of FirmaFlow® Therm, you can enjoy unrivalled levels of durability, safety and performance – with an ergonomic design that delivers, day after day.

HIDDEN BRILLIANCE SINCE 1969

The original, perfected.

We invented the ceramic disc cartridge for taps over 50 years ago, revolutionising the bathroom experience. Since then we've been perfecting our technology and innovating new ideas – like FirmaFlow® Therm. This new innovative thermostatic cartridge for shower systems offers unrivalled quality, durability and performance.



We wanted the Ceratherm T range to perform brilliantly, yet be as slim as possible. To achieve this we developed FirmaFlow® Therm, a revolutionary smaller thermostatic cartridge. It provides safety and efficiency, while enabling us to create a streamlined design, ideal for any bathroom project.

PERFORMANCE THAT GOES ON AND ON

It's not by chance that Ceratherm T delivers, time after time

Made from limescale-resistant polymer and with a fine strainer mesh welded on, FirmaFlow® Therm is designed to power every product in the range over a long, problem-free service life Making Ceratherm T the right choice for both high- and low-traffic environments.





ENGINEERED TO LAST

Easy to maintain and extensively tested.

Thanks to the incredible durability of FirmaFlow® Therm, performance is assured, year after year. When maintenance is required, we've made sure components are easy to source and replace.

For example, we use a single cartridge for all our mixers – including bath mixers – reducing the time it takes to locate the right parts and saving you money.



EFFICIENTLY ENJOYABLE

Reduced Consumption

Less water, less energy. More power to you.

Our integrated controls reduce waste in a number of ways when compared to traditional lever faucets.

The efficiency of FirmaFlow® Therm ensures target temperatures are reached far quicker, saving energy. The eco-setting allows you to limit flow up to 50% without any loss of performance. And our Idealrain handspray is fitted with a flow restrictor to provide maximum water efficiency.

Water consumption matters – that's why we don't waste a single extra drop. The water temperature in our thermostatic mixers is preset and remains constant during use. And the thermostatic mechanism automatically controls the warm and cold water flows, helping you to save water.

These innovations not only reduce water consumption but improve the delivery of every drop. At a time when water is recognised as an increasingly valuable resource, they are part of our commitment to preserving it through everyday life.









POWERING A SAFER SHOWER

The technology behind Ceratherm T isn't just smart, it's safe – making it the perfect choice for all applications.

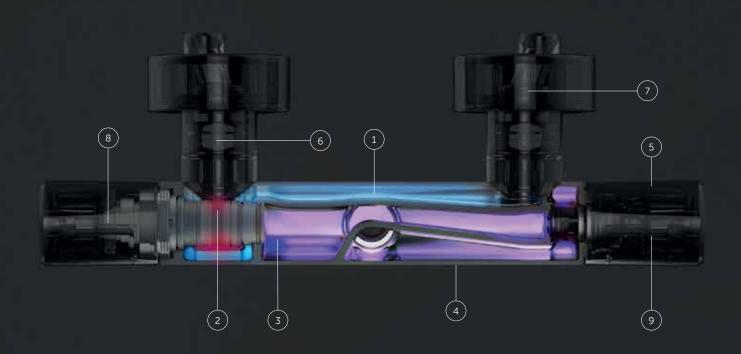
Cool Body

Cool under pressure.

Whatever your preferred temperature, Ceratherm T stays cool to the touch. The entire range uses Cool Body technology to ensure the hot water flow is always surrounded by cold water, protecting users of all ages from scalding, and offering total comfort of use.







Temperature Control

Just right, every time.

A perfect bath or shower has to be the perfect temperature. FirmaFlow® Therm allows installers to preset a desired temperature level. You can also choose to set a maximum limit, which can be altered with the push of a button.

Should the hot or cold water supply unexpectedly cut off, FirmaFlow® Therm will automatically stop the shower to protect from shocks and scalds – restarting under your control when the water supply returns.

- 1. Cold water chamber
- 2. Hot water inlet
- 3. Mixed water
- Cylindrical, chrome plated brass body
- 5. Ergonomical handle
- 6. Standard fixation with S-connectors
- Escutecheons with fully hidden fixation for some models
- 8 FirmaFlow® Therm
- 9. Ceramic disc valve with life cycle of at least 500.000 on/off cycles



DESIGNED TO IMPRESS

Compact

Precision performance.

By refining the hidden brilliance of FirmaFlow® Therm we've been able to make the Ceratherm T body slimmer and more compact than ever before. Creating a shower that makes a stylish addition to any space.

Ergonomic

Total control.

With buttons and controls that blend seamlessly into the Ceratherm T's body, the flow and temperature of the water can be adjusted with the touch of a finger. A built-in diverter effortlessly switches between different outlets and a range of accessories – including hand sprays and ergonomic shelving options – offer even greater choice and control.





VERSATILE FITTING

Easy to install

Ready to go.

Precalibrated in our factory, and with a streamlined design, common connections and adjustable fittings, Ceratherm T can be installed easily in almost any location.

The adjustable bracket allows for installation to cover existing holes, and the sleek form and hidden fixation makes it easy to achieve and maintain a clean finish.









- 1. Ceratherm T100 concealed fixture
- 2. Moveable wall bracket

ELEVATE THE EXPERIENCE

Beautifully designed and built to perform, our diverter mixer shower and handsprays are the perfect partners to our FirmaFlow® technology. Working together to deliver an unrivalled shower experience, day after day.

The Idealrain range effortlessly complements our thermostatic diverter mixer shower systems.

EVO has an aerated spray mode. While EVO JET features Drop Jet, a unique pattern from Ideal Standard, creating larger, softer droplets for added luxury. Using the Navigo® push button located on the handspray, switching between modes couldn't be easier.

Our diverter mixer showers are easy to fit, perform brilliantly and deliver design choices suitable for any bathroom.







diamond









Idealrain Handspray

MADEFOR MAXIMUM COMFORT

Idealrain offers a personalised showering experience. Large handsprays ensure maximum comfort and edge-to-edge nozzles are designed to create big indulgent downpours.











EVO JET

Idealrain

diamond

round

diamond



Idealrain Handspray

FROM INVIGORATING TO RELAXING

Idealrain spray modes

There's a choice of varying spray modes to match your mood.



DROP JET

The luxurious EVO JET model spray uses Drop Jet technology – a unique pattern from Ideal Standard – to create softer water droplets.



MASSAGE

An invigorating spray that refreshes and revitalises.



RAIN

A relaxing downpour created by edge-to-edge nozzles.



AERATED RAIN

An EVO model spray that sucks air into the water for a gentler, cleansing experience.



FINE RAIN

A gentle but generous spray that cleanses and calms.

3 SHOWERING FUNCTIONS

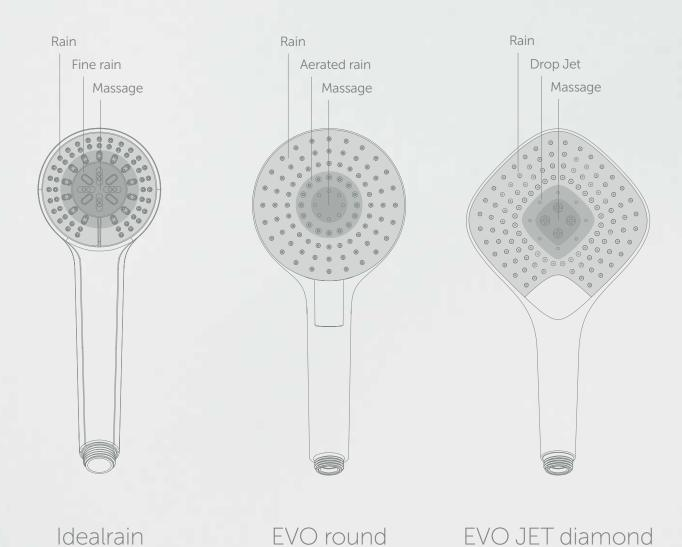
3 spray modes for a great showering experience.



MAXIMUM SPRAY

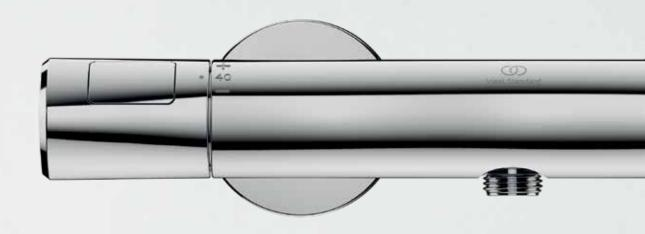
The edge-to-edge nozzle design maximises spray.






	DROP JET	MASSAGE	RAIN	AERATED RAIN	FINE RAIN
Idealrain EVO JET	•	•	•		
Idealrain EVO		•	•	•	
Idealrain		•	•		•

T100



T50




T25



THE POWER OF CHOICE

The Ceratherm T range's different models unlock a greater choice of mixer options and accessories – including our Idealrain handsprays – giving you everything you need to create the centrepiece of your bathroom.



CERATHERM T100. T50. T25

CERATHERM T100



Diverter Mixer Shower System



Bath



Shower











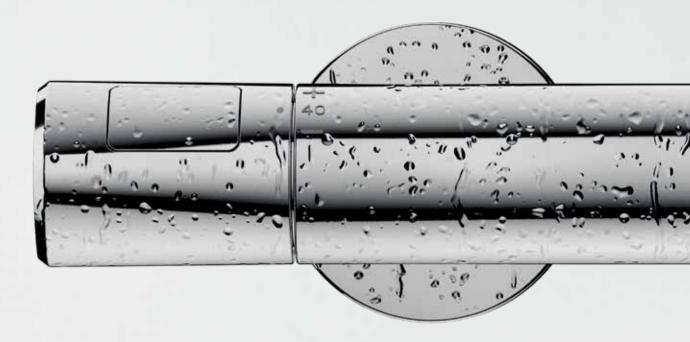




EVO diamond

EVO JET round

EVO JET diamond



The controls of the Ceratherm T100 are flush with the body, complementing the elegant and slim design of the mixer body. Choose to fit with Easymount 600 or 900mm rails, and enhance with EVO or EVO JET handsprays with Navigo® push button controls.





CERATHERM T50



Diverter Mixer Shower System



Bath



Shower








round











Featuring an integrated thumb grip, the Ceratherm T50 offers users greater control. Combines perfectly with Easymount 600 and 900mm rails, plus 110mm EVO handspray with Navigo® push button controls.





CERATHERM T25



Diverter Mixer Shower System



Bath



Shower















Idealrain E

EVO

EVO diamond

EVO JE


EVO JET diamond




The Ceratherm T25 features a raised button for improved grip and control. Simple to fit with Easymount 600 and 900mm rails. It works brilliantly with the 80 and 100mm multifunction Idealrain handsprays.









TECHNICAL INFORMATION KEY

CERATHERM T100

Ceratherm T100 Exposed Thermostatic Shower Mixer A7229AA





Cool body



Water and energy savings



Temperature safety button



Easyfix



Extra storage



Easymount



Easymount (shower system)



Idealflex



Large size shower



3 showering functions



Navigo® switch



Drop spray



Easy clean showering



5 year guarantee









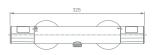
Cool body

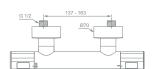
Diamond metal handles with hot water at 40°C stop button and 50% water volume stop button

Water and energy savings

5 year guarantee

Optional equipment: Wrap over shelf - A7215AA







Exposed Thermostatic Bath Shower Mixer A7238AA

Ceratherm T100

Thermostatic Shower Mixer with Fixed Riser & EVO JET Handspray A7234AA



Thermostatic Shower Mixer with Fixed Riser & EVO JET Handspray A7235AA



Exposed Shower System with Thermostatic Mixer, EVO Handspray & Rainshower A7240AA

















5 YEAR

























Integrated rotary ceramic diverter to select handshower or spout

Cool body

Diamond metal handles with hot water at 40°C stop button and 50% water volume stop button

Water and energy savings

Perlator aerator

5 year guarantee



























900mm Fixed Riser

Cool body

Diamond metal handles with hot water at 40°C stop button and 50% water volume stop button

Water and energy savings

135mm Multifunction Idealrain EVO JET Diamond handspray with Navigo® push button 8 l/min

Unique drop spray mode

Easy clean

Easymount shower rail allows reuse of existing wall-mounting holes and simple adjustment

Includes smooth, wipe clean and durable 1750mm Idealflex hose

Optional equipment: Wrap over shelf - A7215AA

5 year guarantee

Integrated ceramic diverter to select handspray or showerhead

Cool body

Diamond metal handles with hot water at 40°C stop button and 50% water volume stop button

Water and energy savings

110mm 3-Functional Idealrain EVO Diamond handspray with Navigo® push button 8 l/min

Easy clean

Includes smooth, wipe clean and durable 1750mm Idealflex hose

Easymount riser pipe allows reuse of existing wall-mounting holes and simple adjustment

200x200mm metal showerhead 12 l/min

Optional equipment:

Riser rail extension 150mm - A861379AA Riser rail extension 300mm - A861380AA

5 year guarantee

A7235AA

max. 865

600mm Fixed Riser Cool body

Diamond metal handles with hot water at 40°C stop button and 50% water volume stop button

Water and energy savings

135mm Multifunction Idealrain EVO JET Diamond handspray with Navigo® push button 8 l/min

Unique drop spray mode

Easy clean

Easymount shower rail allows reuse of existing wall-mounting holes and simple adjustment

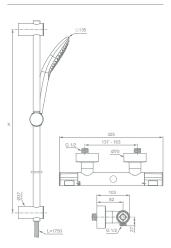
Includes smooth, wipe clean and durable 1750mm Idealflex hose

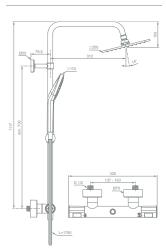
Optional equipment: Wrap over shelf - A7215AA

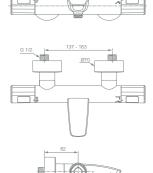
5 year guarantee

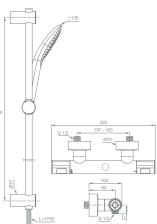
A7234AA max. 565











Ceratherm T100

Built-in Thermostatic Individual Shower Mixer A5813AA

Ceratherm T100

Built-in Thermostatic Individual Shower Mixer, **Brushed Gold Colour** A5813A2

Ceratherm T100

Built-in Thermostatic Individual Shower Mixer, Magnetic Grey Colour A5813A5

Ceratherm T100

Built-in Thermostatic Individual Shower Mixer, Silver Storm Colour A5813GN





































Kit 2 (external part)

IS Thermostatic cartridge and ceramic discs on/off valve 3/4" 90°

No diverter integrated

Metal handle with hot water stop button pre-fixed at 40°C

Plastic escutcheon, chrome plated, 163 mm diameter, 9 mm thickness

Escutcheon holder with integrated sealing to prevent water coming to the wall

Maximum flow rate at 3 bar - 26 l/min

To be used only in combination with A1000NU Kit 1 (internal part)

5 year guarantee

Kit 2 (external part)

IS Thermostatic cartridge and ceramic discs on/off valve 3/4" 90°

No diverter integrated

Metal handle with hot water stop button pre-fixed at 40°C

Metal escutcheon 163 mm diameter, 9 mm thickness

Escutcheon holder with integrated sealing to prevent water coming to the wall

Maximum flow rate at 3 bar - 26 l/min

PVD technology finish

Brushed Gold colour

To be used only in combination with A1000NU Kit 1 (internal part)

5 year guarantee

Kit 2 (external part)

IS Thermostatic cartridge and ceramic discs on/off valve 3/4" 90°

No diverter integrated

Metal handle with hot water stop button pre-fixed at 40°C

Metal escutcheon 163 mm diameter, 9 mm thickness

Escutcheon holder with integrated sealing to prevent water coming to the wall

Maximum flow rate at 3 bar - 26 l/min

PVD technology finish

Magnetic Grey colour

To be used only in combination with A1000NU Kit 1 (internal part)

5 year guarantee

Kit 2 (external part)

IS Thermostatic cartridge and ceramic discs on/off valve 3/4" 90°

No diverter integrated

Metal handle with hot water stop button pre-fixed at 40°C

Metal escutcheon 163 mm diameter, 9 mm thickness

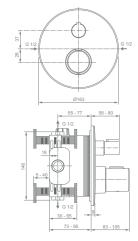
Escutcheon holder with integrated sealing to prevent water coming to the wall

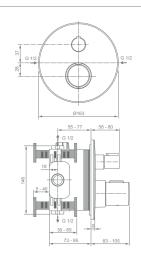
Maximum flow rate at 3 bar - 26 l/min

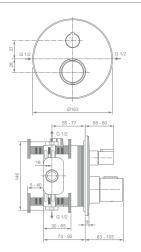
PVD technology finish

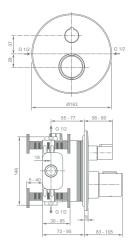
Silver Storm colour

To be used only in combination with A1000NU Kit 1 (internal part)









Built-in Thermostatic Individual Bath & Shower Mixer A5814AA Ceratherm T100

Built-in Thermostatic Individual Bath & Shower Mixer, Brushed Gold Colour A5814A2 Ceratherm T100

Built-in Thermostatic Individual Bath & Shower Mixer, Magnetic Grey Colour A5814A5 Ceratherm T100

Built-in Thermostatic Individual Bath & Shower mixer, Silver Storm Colour A5814GN



























5 YEAR









Kit 2 (external part)

IS Thermostatic cartridge

2-way On/Off ceramic disc valve 90° with integrated Bath & Shower diverter

Metal handle with hot water stop button pre-fixed at 40°C

Plastic escutcheon, chrome plated, 163 mm diameter, 9 mm thickness

Escutcheon holder with integrated sealing to prevent water coming to the wall

Maximum flow rate at 3 bar - 23 l/min

To be used only in combination with A1000NU Kit 1 (internal part)

5 year guarantee

Kit 2 (external part)

IS Thermostatic cartridge

2-way On/Off ceramic disc valve 90° with integrated Bath & Shower diverter

Metal handle with hot water stop button pre-fixed at 40°C

 $\label{eq:metal} \mbox{Metal escutcheon 163 mm diameter, 9 mm} \\ \mbox{thickness}$

Escutcheon holder with integrated sealing to prevent water coming to the wall

Maximum flow rate at 3bar - 23 l/min

PVD technology finish

Brushed Gold colour

To be used only in combination with A1000NU Kit 1 (internal part)

5 year guarantee

Kit 2 (external part)

IS Thermostatic cartridge

2-way On/Off ceramic disc valve 90° with integrated Bath & Shower diverter

Metal handle with hot water stop button pre-fixed at 40°C

 $\label{eq:metal} \mbox{Metal escutcheon 163 mm diameter, 9 mm} \\ \mbox{thickness}$

Escutcheon holder with integrated sealing to prevent water coming to the wall

Maximum flow rate at 3bar - 23 l/min

PVD technology finish

Magnetic Grey colour

To be used only in combination with A1000NU Kit 1 (internal part)

5 year guarantee

Kit 2 (external part)

IS Thermostatic cartridge

2-way On/Off ceramic disc valve 90° with integrated Bath & Shower diverter

Without accessories

Metal handle with hot water stop button pre-fixed at 40°C

Metal escutcheon 163 mm diameter, 9 mm thickness

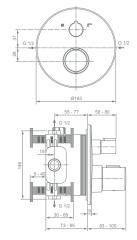
Escutcheon holder with integrated sealing to prevent water coming to the wall

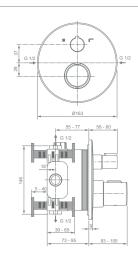
Maximum flow rate at 3bar - 23 l/min

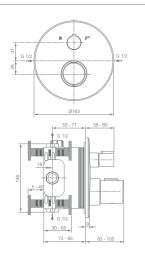
PVD technology finish

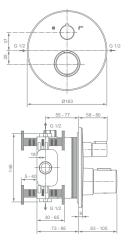
Silver Storm colour

To be used only in combination with A1000NU Kit 1 (internal part)









CERATHERM C100

Ceratherm C100

Built-in Thermostatic Individual Shower Mixer A6956AA

Ceratherm C100

Built-in Thermostatic Individual Shower Mixer, Brushed Gold colour A6956A2

Ceratherm C100

Built-in Thermostatic Individual Shower Mixer, Magnetic Grey Colour A6956A5













5 YEAR GUARANTEE

















Kit 2 (external part)

IS Thermostatic cartridge and ceramic discs on/off valve 3/4" 90°

No diverter integrated

Metal handle with hot water stop button pre-fixed at 40°C

Metal escutcheon, chrome plated , 163x163 mm, 10,5 mm thickness $\,$

Escutcheon holder with integrated sealing to prevent water coming to the wall

Maximum flow rate at 3 bar - 26 l/min

To be used only in combination with A1000NU Kit 1 (internal part)

5 year guarantee

Kit 2 (external part)

IS Thermostatic cartridge and ceramic discs on/off valve 3/4" 90°

No diverter integrated

Metal handle with hot water stop button pre-fixed at 40°C

 $\label{eq:metal} \textit{Metal escutcheon 163x163 mm, 10,5 mm} \\ \textit{thickness}$

Escutcheon holder with integrated sealing to prevent water coming to the wall

Maximum flow rate at 3 bar - 26 l/min

PVD technology finish

Brushed Gold colour

To be used only in combination with A1000NU Kit 1 (internal part)

5 year guarantee

Kit 2 (external part)

IS Thermostatic cartridge and ceramic discs on/off valve 3/4" 90°

No diverter integrated

Metal handle with hot water stop button pre-fixed at 40°C

Metal escutcheon 163x163 mm, 10,5 mm thickness

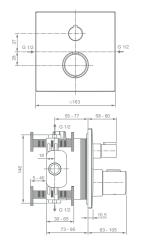
Escutcheon holder with integrated sealing to prevent water coming to the wall

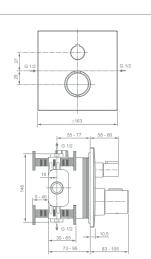
Maximum flow rate at 3 bar - 26 l/min

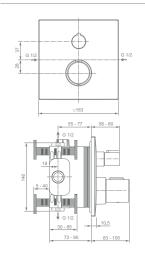
PVD technology finish

Magnetic Grey colour

To be used only in combination with A1000NU Kit 1 (internal part)







Built-in Thermostatic Individual Shower Mixer, Silver Storm Colour A6956GN Ceratherm C100

Built-in Thermostatic Individual Bath & Shower Mixer A7522AA Ceratherm C100

Built-in Thermostatic Individual Bath & Shower Mixer, Brushed Gold Colour A7522A2 Ceratherm C100

Built-in Thermostatic Individual Bath & Shower Mixer, Magnetic Grey Colour A7522A5





































Kit 2 (external part)

IS Thermostatic cartridge and ceramic discs on/off valve $3/4\ensuremath{''}\,90\ensuremath{^\circ}$

No diverter integrated

Metal handle with hot water stop button pre-fixed at 40°C

Metal escutcheon 163x163 mm, 10,5 mm thickness

Escutcheon holder with integrated sealing to prevent water coming to the wall

Maximum flow rate at 3 bar - 26 l/min

PVD technology finish

Silver Storm colour

To be used only in combination with A1000NU Kit 1 (internal part)

5 year guarantee

Kit 2 (external part)

IS Thermostatic cartridge

2-way On/Off ceramic disc valve 90° with integrated Bath & Shower diverter

Metal handle with hot water stop button pre-fixed at 40°C

Metal escutcheon, chrome plated, 163x163 mm, 10,5 mm thickness

Escutcheon holder with integrated sealing to prevent water coming to the wall

Maximum flow rate at 3 bar - 23 l/min

To be used only in combination with A1000NU Kit 1 (internal part)

5 year guarantee

Kit 2 (external part)

IS Thermostatic cartridge

2-way On/Off ceramic disc valve 90° with integrated Bath & Shower diverter

Metal handle with hot water stop button pre-fixed at 40°C

Metal escutcheon 163x163 mm, 10,5 mm thickness

Escutcheon holder with integrated sealing to prevent water coming to the wall

Maximum flow rate at 3 bar - 23 l/min

PVD technology finish

Brushed Gold colour

To be used only in combination with A1000NU Kit 1 (internal part)

5 year guarantee

Kit 2 (external part)

IS Thermostatic cartridge

2-way On/Off ceramic disc valve 90° with integrated Bath & Shower diverter

Metal handle with hot water stop button pre-fixed at 40°C

Metal escutcheon 163x163 mm, 10,5 mm thickness

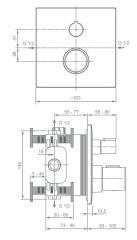
Escutcheon holder with integrated sealing to prevent water coming to the wall

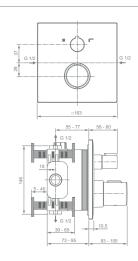
Maximum flow rate at 3 bar - 23 l/min

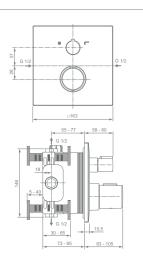
PVD technology finish

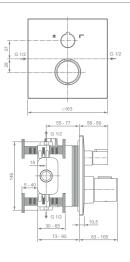
Magnetic Grey colour

To be used only in combination with A1000NU Kit 1 (internal part)









Built-in Thermostatic Individual Bath & Shower Mixer, Silver Storm Colour A7522GN CERATHERM T50 Ceratherm T50
Exposed Thermostatic
Shower Mixer
A7214AA

Ceratherm T50
Exposed Thermostatic
Bath Shower Mixer
A7223AA























Kit 2 (external part)

IS Thermostatic cartridge

2-way On/Off ceramic disc valve 90° with integrated Bath & Shower diverter

Metal handle with hot water stop button pre-fixed at 40°C

 $\label{eq:metal} \textit{Metal escutcheon 163x163 mm, 10,5 mm} \\ \textit{thickness}$

Escutcheon holder with integrated sealing to prevent water coming to the wall

Maximum flow rate at 3 bar - 23 l/min

PVD technology finish

Silver Storm colour

To be used only in combination with A1000NU Kit 1 (internal part) $\,$

5 year guarantee

Cool body

Fin Metal handles with hot water at 40°C stop button and 50% water volume stop button

Water and energy savings

Optional equipment: Wrap over shelf - A7215AA

5 year guarantee

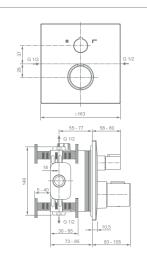
Integrated rotary ceramic diverter to select handshower or spout

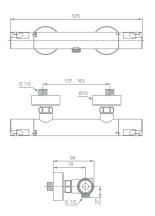
Cool body

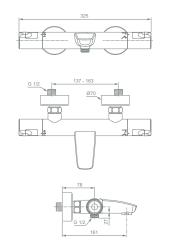
Fin Metal handles with hot water at 40°C stop button and 50% water volume stop button

Water and energy savings

Perlator aerator







Thermostatic Shower Mixer with Fixed Riser & EVO Handspray A7217AA



Thermostatic Shower Mixer with Fixed Riser & EVO Handspray A7218AA



Ceratherm T50 **Exposed Shower System** with Thermostatic Mixer, EVO Handspray & Rainshower A7225AA



Ceratherm T50 **Exposed Shower System** with Thermostatic Mixer, EVO Handspray, Rainshower & Wrap Over Shelf A7230AA







































Cool body

Fin Metal handles with hot water at 40°C stop button and 50% water volume stop button

Water and energy savings

110mm Ø 3-Functional Idealrain EVO Round handspray with Navigo® push button 8 l/min Easy clean

Easymount shower rail allows reuse of existing wall-mounting holes and simple adjustment

Includes smooth, wipe clean and durable 1750mm Idealflex hose

Optional equipment: Wrap over shelf - A7215AA

5 year guarantee

900mm Fixed Riser

Cool body

Fin Metal handles with hot water at 40°C stop button and 50% water volume stop

Water and energy savings

110mm Ø 3-Functional Idealrain EVO Round handspray with Navigo® push button 8 l/min Easy clean

Easymount shower rail allows reuse of existing wall-mounting holes and simple adjustment

Includes smooth, wipe clean and durable 1750mm Idealflex hose

Optional equipment: Wrap over shelf - A7215AA

5 year guarantee

Integrated ceramic diverter to select handspray or showerhead

Cool body

Fin Metal handles with hot water at 40°C stop button and 50% water volume stop

Water and energy savings

110mm Ø 3-Functional Idealrain EVO Round handspray with Navigo® push button 8 l/min

Easy clean

Includes smooth, wipe clean and durable 1750mm Idealflex hose

Easymount riser pipe allows reuse of existing wall-mounting holes and simple adjustment

200mm Ø metal showerhead 12 l/min

Optional equipment: Riser rail extension 150mm - A861379AA Riser rail extension 300mm - A861380AA

5 year guarantee

Integrated ceramic diverter to select handspray or showerhead

Integrated shelf for additional storage

5 YEAR

Fin Metal handles with hot water at 40°C stop button and 50% water volume stop button

Water and energy savings

110mm Ø 3-Functional Idealrain EVO Round handspray with Navigo® push button 8 l/min

Easy clean

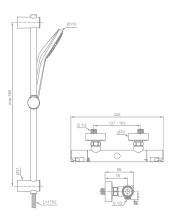
Includes smooth, wipe clean and durable 1750mm Idealflex hose

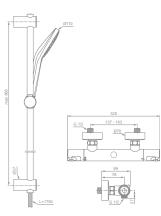
Easymount riser pipe allows reuse of existing wall-mounting holes and simple adjustment

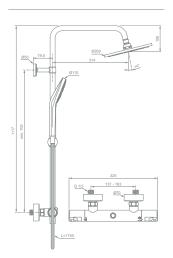
200mm Ø metal showerhead 12 l/min

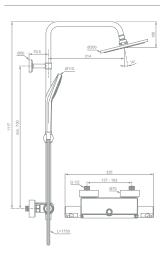
Optional equipment:

Riser rail extension 150mm - A861379AA Riser rail extension 300mm - A861380AA









CERATHERM T25

Ceratherm T25
Exposed Thermostatic
Shower Mixer
A7201AA

Ceratherm T25
Exposed Thermostatic
Bath Shower Mixer
A7206AA

Ceratherm T25
Thermostatic Shower Mixer with Fixed Riser & Handspray A7203AA



































Cool body

Plastic handles with hot water at 40°C stop button and 50% water volume stop button

Water and energy savings

Optional equipment: Wrap over shelf - A7215AA

5 year guarantee

Cool body

Plastic handles with hot water at 40°C stop button and 50% water volume stop button

Water and energy savings

Automatic diverter through the bath spout

Perlator aerator

5 year guarantee

600mm Fixed Riser 1250mm Idealflex Hose

Cool body

Plastic handles with hot water at 40°C stop button and 50% water volume stop button

Water and energy savings

100mm \oslash 3-Functional Idealrain handspray 8 l/min

Easy clean

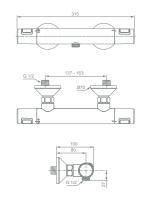
Easymount shower rail allows reuse of existing wall-mounting holes and simple adjustment

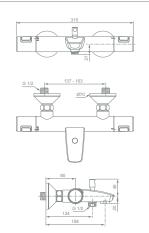
Includes smooth, wipe clean and durable Idealflex hose

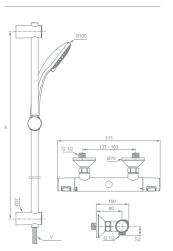
Optional equipment: Wrap over shelf - A7215AA

5 year guarantee

A7203AA X max. 565 Y 1250







Thermostatic Shower Mixer with Fixed Riser & Handspray A7204AA



























Ceratherm T25

Exposed Shower System with Thermostatic Mixer, Handspray & Rainshower A7208AA



Ceratherm T

Wrap Over Shelf A7215AA













900mm Fixed Riser – 1600mm Idealflex Hose

Cool body

Plastic handles with hot water at 40°C stop button and 50% water volume stop button

Water and energy savings 100mm Ø 3-Functional Idealrain handspray

Easy clean

Easymount shower rail allows reuse of existing wall-mounting holes and simple adjustment

Includes smooth, wipe clean and durable Idealflex hose

Optional equipment: Wrap over shelf - A7215AA

5 year guarantee

Integrated ceramic diverter to select handspray or showerhead

Cool body

Plastic handles with hot water at 40°C stop button and 50% water volume stop button

Water and energy savings

100mm Ø 3-Functional Idealrain handspray 8 l/min

Easy clean

Includes smooth, wipe clean and durable 1600mm Idealflex hose

Easymount riser pipe allows reuse of existing wall-mounting holes and simple adjustment

200mm Ø showerhead 12 l/min

Optional equipment:

Riser rail extension 150mm - A861379AA Riser rail extension 300mm - A861380AA

5 year guarantee

Easy fix wrap over shelf to fit all $Ceratherm\,T\,range\,shower\,mixers$

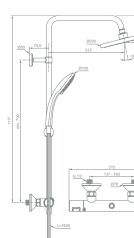
Provides useful additional storage in the shower

Easy fix

Temperature indication to provide clear definition of temperature with figures

5 year guarantee

A7204AA max. 865 1600





Together we positively impact the future of modern living. Together we think bigger. Together we establish the rules for considered design. Together we bring emotion to functional perfection. Together we form enduring partnerships. Together we meet the needs of all generations. Together we shape the future of the category we have defined.

Together for Better.



Ideal Standard-Vidima AD 53 Marin Popov Street 5400 Sevlievo, Bulgaria Tel: +359 675 30362

office@idealstandard.com

Representative office, Riga

A. Briana str. 9a, Riga, LV- 1001, Latvia Tel: +371 673 57 792 Fax: +371 673 57 795

VDorogoi@IdealStandard.com

Representative Office, Bucharest

Cotroceni Business Center Bd. Iuliu Maniu, nr 7, corp T, 061072 Bucharest, Romania Tel/Fax: +40 21 322 3201 Tel/Fax: +40 21 322 3202

OfficeBucharest@idealstandard.com

Representative office, Belgrade

Drinčićeva no.19, apartment no.8 11000 Belgrade, Serbia Tel/Fax: +381 11 7138 058

Tel/Fax: +381 11 7138 059

OBelgrade@IdealStandard.com

Representative Office, Budapest

IS-Hun Kft 1094 Budapest Viola u 16-18

Tel: +36 30 6991 594 ZGarai@idealstandard.com Contact for Albania, Kosovo and Bosnia & Herzegovina

Tel: +359 887 709 696
IMichev@idealstandard.com

Contact for Croatia
Tel: +38591 22 99 304

HPavicic@idealstandard.com

Contact for Slovenia

Tel: +39 040 2158058

info@liaison.it

